Quarterly Presentation Q4 2019

February 7, 2020



Disclaimer

The following presentation is being made only to, and is only directed at, persons to whom such presentation may lawfully be communicated ("relevant persons"). Any person who is not a relevant person should not act or rely on this presentation or any of its contents.

This presentation does not constitute an offering of securities or otherwise constitute an invitation or inducement to any person to underwrite, subscribe for or otherwise acquire securities in Nordic Semiconductor ASA (The Company). The release, publication or distribution of this presentation in certain jurisdictions may be restricted by law, and therefore persons in such jurisdictions into which this presentation is released, published or distributed should inform themselves about, and observe, such restrictions.

This presentation includes and is based, inter alia, on forward-looking information and contains statements regarding the future in connection with The Company's growth initiatives, profit figures, outlook, strategies and objectives. All forward-looking information and statements in this presentation are based on current expectations, estimates and projections about global economic conditions, the economic conditions of the regions and industries that are major markets for The Company. These expectations, estimates and projections are generally identifiable by statements containing words such as "expects", "believes", "estimates" or similar expressions.

Important factors may lead to actual profits, results and developments deviating substantially from what has been expressed or implied in such statements. Although The Company believes that its expectations and the presentation are based upon reasonable assumptions, it can give no assurance that those expectations will be achieved or that the actual results will be as set out in the presentation.

The Company is making no representation or warranty, expressed or implied, as to the accuracy, reliability or completeness of the presentation, and neither The Company nor any of its directors, officers or employees will have any liability to you or any other persons resulting from your use.

This presentation was prepared in connection with the Q4 results released on February 7, 2020. Information contained herein will not be updated. The following slides should also be read and considered in connection with the information given orally during the presentation.

Record Quarter- strong order backlog

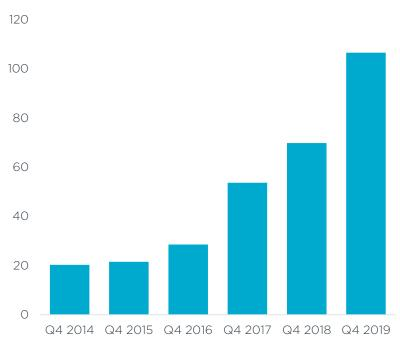
Q4 2019

Revenue		Gross	Gross margin		
USDm 83.1		51.	51.6%		
+36.0% y-o-y	+1.2% q-o-q	+0.6%p y-o-y	+1.8%p q-o-q		

- All time high revenue of USD 83.1m (+36%)
- Gross margin of 51.6%, supported by product mix
- Bluetooth revenue of USD 65.5m (+63%)
- Order backlog of USD 107m (+52%)

Tier 1 customers fuel backlog development

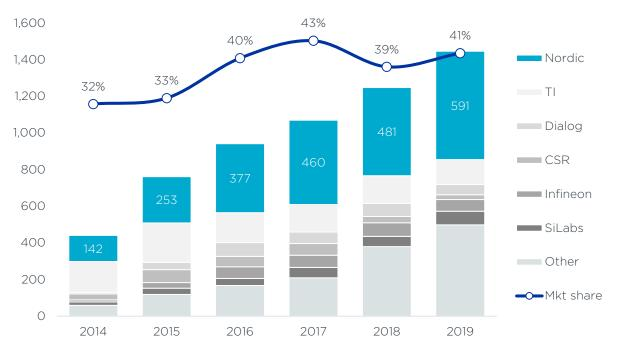
Backlog (USDm)



- Order backlog of USD 107m, +52% compared to Q4 2018
- Strong year-on-year development reflecting increased Bluetooth Tier 1 business
- Tier 1 customers typically offer more predictable production and longer order backlog horizons

Continued high certification level

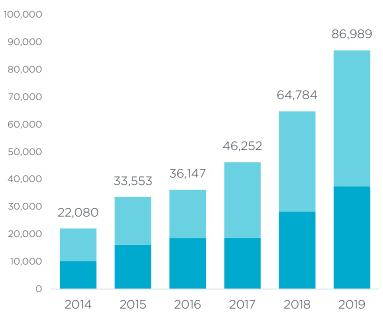
Bluetooth Low Energy end-product certifications*



End-product certifications, Nordic Q4 19 136 39% mkt share +2% -19% V-O-V a-o-a

Working to excite developers

Kit shipments



Total kit shipments +34% in 2019

Shipped 49,600 kits in H2 2019

Significant contribution from nRF52840 development kits

Cellular gaining traction with Nordic Thingy:91 attracting attention

Total nRF9160 development kit shipments increased to 5,600 in H2 2019 from 2,700 in H1 2019

Broad range of new product launches in Q4



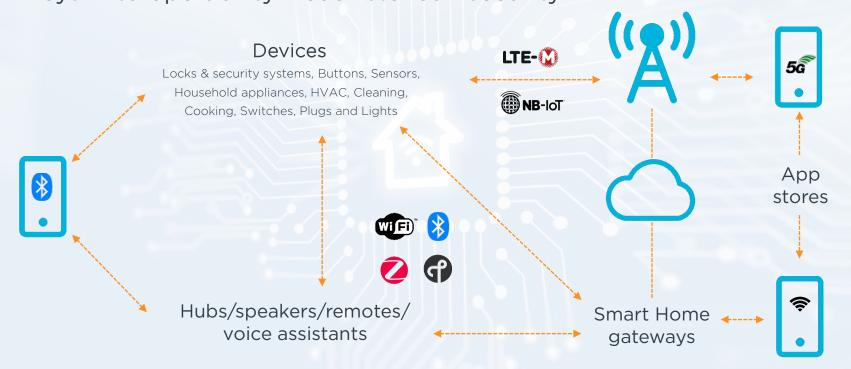
Tile	APS Detector	Colgate	Meshtech	Actinius
nRF52811	nRF52840	nRF52832	nRF9160/nRF52811	nRF9160
Asset tracking	Asset tracking	Electronic toothbrush	Asset tracking	Development kit with "firmware as a service"

Well positioned in the Smart Home universe

- Nordic has the largest pool of multiprotocol customers in the broad market
- Attractive partner to ensure connectivity and interoperability for the platforms



Connecting the Smart Home Keys: Interoperability – coexistence - security



Project Connected Home over IP (CHIP)

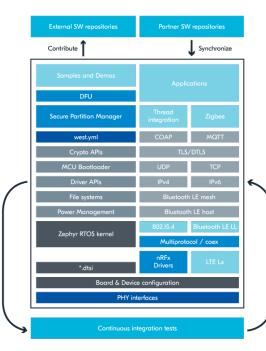
- Working group initiated in December 2019 to develop a new open-source connectivity standard for smart home products
- Aims to make it easier for device manufacturers to build compatible devices and to deliver benefits to consumers faster
- Leveraging technology from market leaders
 Amazon Alexa, Apple HomeKit and Google Weave
- Nordic's broad range of multiprotocol SoCs supporting both Thread and Bluetooth LE will be compatible with the new standards



Complete solution from board to cloud

A scalable software framework for next generation IoT devices

- Higher scalability in software development
- Supports advanced multi processor devices
- Platform for devices, cloud, tools and services
- Improves partner engagement by enabling partner contribution
- Strong fundament for AI/ML development



Unifying

- Support for all Nordic ICs
- Support for all Nordic wireless technologies
- Complete solution from board to cloud

Modern

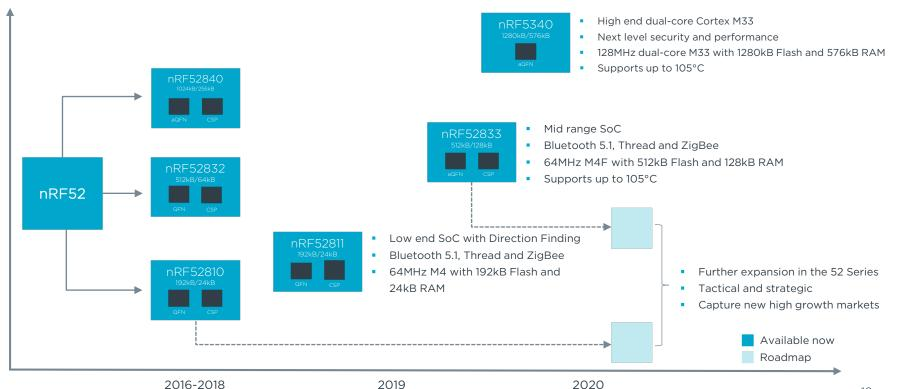
- RTOS integration for complex designs
- Open source when and where it makes sense
- Modern development and distribution model

Scalable

- For low <u>and</u> high complexity applications
- For single core and multi-core SoCs
- Allow customer to focus on application

Value

Broad product range maximizes customer value



Recent product launches expand our position

nRF5340 high-end multiprotocol SoC



- The world's first wireless SoC with two Arm[®] Cortex[®]-M33 processors
- Bluetooth LE 5.2, Thread, Zigbee, NFC, Bluetooth mesh
- Advanced security; TrustZone and root of trust
- 105°C extended operating temperature
- 1.7-5.5 V supply voltage range

Application examples: professional lighting, advanced wearables, and other complex IoT applications

nRF21540 RF Front End Module



- Nordic's first power amplifier/low noise amplifier product
- Enables range extension of up to 16x for Nordic's nRF52 and nRF53 Series
- Highly complementary to our short-range business natively supported in our SW solutions

Application examples: asset tracking, smart home and industrial use cases

Nordic products recognized globally



2019 Global Semiconductor Alliance Award

Most Respected Emerging Semiconductor Company for the second year running Annual Tech Award for the 'cutting-edge' technical development of the nRF9160 SiP for cellular IoT applications

2019 Norwegian

Technology Award

rets Tech Award



Technical Innovation Award for the Nordic Thingy:91 cellular IoT prototyping platform

Positive reception for Nordic's cellular products



- Q4 firmware release well received by customers
- Reached milestone of 10 000 units shipped of nRF9160 development kit and Nordic Thingy:91
- Market acknowledgement of disruptive lead on power consumption

Expanding footprint of certifications

Carrier certifications

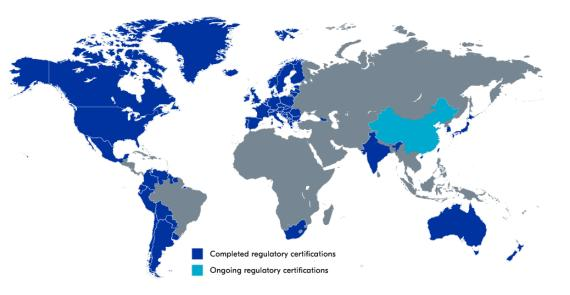
Regulatory certifications

Q3 2019 Verizon

Q4 2019 Deutsche Telekom

Q1 2020 Vodafone

In addition to carriers requiring only GCF/PTCRB and local regulatory certification



Ongoing projects across a variety of verticals

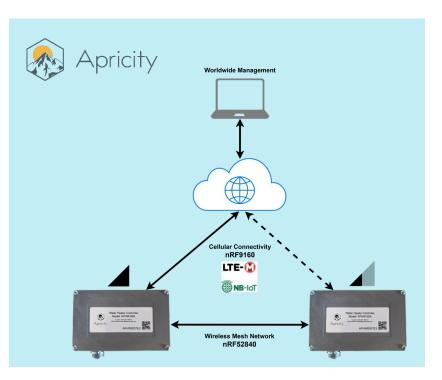


Environmental monitoring & disaster prediction

Energy savings enabled by cellular connectivity

The 'Apricity Ara'

- Water heater controller for real time, demand-driven utility load management
- Lowers peak power usage across the utility grid
- Saves money and the environment
- Uses both the cellular nRF9160 SiP and the short-range nRF52840 SoC
 - Cellular connectivity via nRF9160 and wireless mesh via nRF52840
 - Unique mesh network fallback in low cellular signal environments



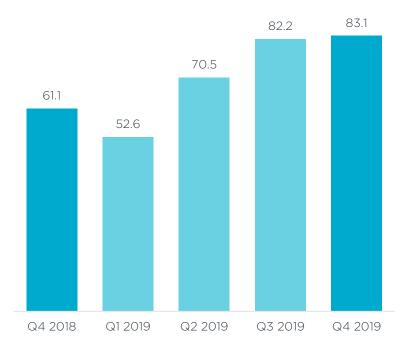


Financials Pål Elstad, CFO



Record high revenue

Quarterly revenue (USDm)



- 36% y-o-y growth
 - Bluetooth growth accelerating to 63%
 - Proprietary reported 7% decline
 - Cellular IoT revenue USD 0.2m, still in early stages of commercialization
- Strong y-o-y growth partly driven by weak Q4 2018
 - Increased revenue contribution from Tier 1 customers in Q4 2019
 - Weak end-customer demand and inventory reductions impacted revenues in Q4 2018

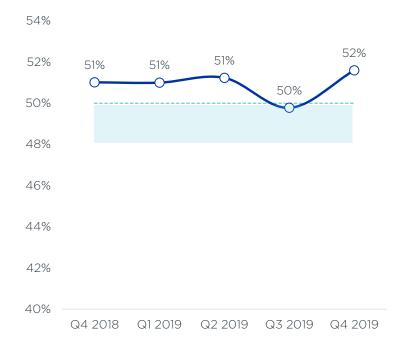
Revenue development – Group and markets

Group	Consumer Electronics	Wearables		Healthcare	Others
USDm	05Dm	USDm	USDm	USDm	USDm
83.1	33.8	161	16.6	5.0	10.4
+36.0% +1.2%	+35.5% -9.2%	+72.1% +15.9%	+66.7% +18.5%	-9.2% -1.9%	+31.2% -1.6%
y-o-y q-o-q	y-o-y q-o-q	y-o-y q-o-q	y-o-y q-o-q	y-o-y q-o-q	y-o-y q-o-q

- Wearables positively impacted by nRF52 Series design wins, especially in the high-end Chinese domestic market
- Building and retail driven particularly by Home Automation, such as smart lighting, alarm systems, smoke detectors and smart locks

Solid gross margin

Gross margin (%)



Strong gross margin of 51.6%

- Favorable product mix, with a higher share of more complex high-margin SoCs
- Improved cost on newly introduced products
- Gross margin expected at ~50% in Q1 2020
- Reiterating medium-term gross margin range of 48%-50% for the short-range business

Operating model performance Q4 2019

Gross margin 51.6%		Q4 2019*	Q4 2018		
R&D short-range 14.4%	Revenue	USD 83.1m	USD 61.1m	+36.0%	Driven by Bluetooth low energy
R&D	Gross margin	51.6% USD 42.9	51.0% USD 31.2	+0.6pp	Favorable product mix in the quarter
cellular IoT 8.4%	R&D short- range	14.4% USD 12.0m	21.5% USD 13.1m	-7.1pp	Continued investments to capture growth opportunities
SG&A 13.4%	R&D cellular IoT	8.4% USD 7.6m	8.2% USD 5.0m	+0.2pp	High spending during commercialization stage
FBITDA	SG&A	13.4% USD 11.1m	18.0% USD 11.0m	-4.6pp	Continued cost focus
14.7%	EBITDA	14.7% USD 12.2m	3.4% USD 2.1m	+11.3pp	Positive operating leverage enables profitable growth

Cash operating expenses*

Salary:

- Number of employees increased by 12.0% during the year, from 685 to 767
- Growth in customer facing teams, both within R&D and Sales
- Continued favorable FX development

Other opex:

Driven by introduction of new products

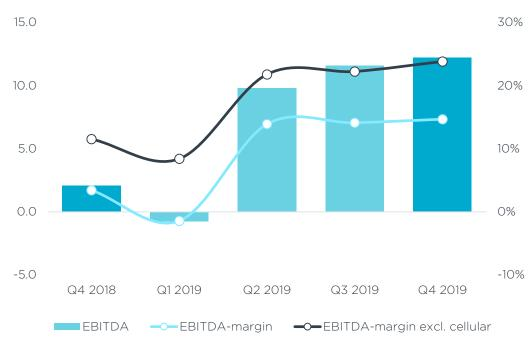
Overall cash cost increase of 4.8% in Q4 shows continued cost discipline

Cash Opex (USDm)



EBITDA lift-up during the year

EBITDA (USDm) and margin (%)



EBITDA-margin excluding cellular back above 20% for third consecutive quarter

Capex development

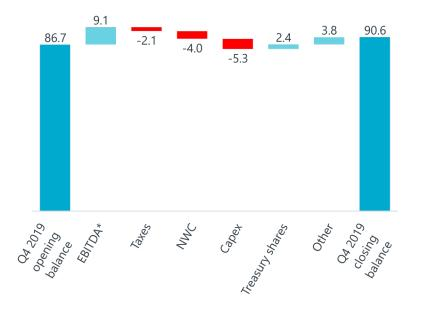
Capex (USDm)



- Capex of USD 5.3 million final build of new R&D lab
- Q1 2020 guidance of USD 4-5m
- Annual capex to remain around current levels in absolute terms for the next years

Maintaining cash

Cash Flow Q4 2019 (USDm)



Maintaining cash in growth quarter

- USD 3.9m in cash inflow during Q4 2019
- NWC/LTM revenue at 24.3% at year-end (22.6% year-end 2018)

Continued disciplined cash strategy

 Tight cash management and optimized cash generating ability

Summary & Q&A Svenn-Tore Larsen, CEO



Strong Q4 - uncertainty for Q1

Q1 2020 guidance

Revenue	Gross margin	
USDm 64-71	~50%	
+22 to 35% -15 to -23% y-o-y q-o-q	-1.0%p -1.6%p y-o-y q-o-q	

Strong Q4

- Revenue and gross margin above guidance
- Cost discipline and positive cash flow
 Wide revenue range for Q1
- Uncertainty due to the coronavirus outbreak in China
- Received push-outs of some orders

Unchanged medium-term outlook

- 20%-30% annual growth for Bluetooth low energy and multiprotocol solutions
- 48%-50% gross margin for short-range
- Continued investments in R&D

