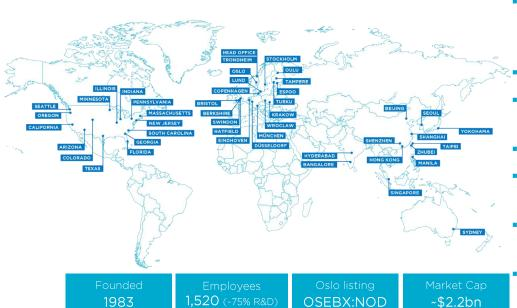


A globally leading IoT enabler

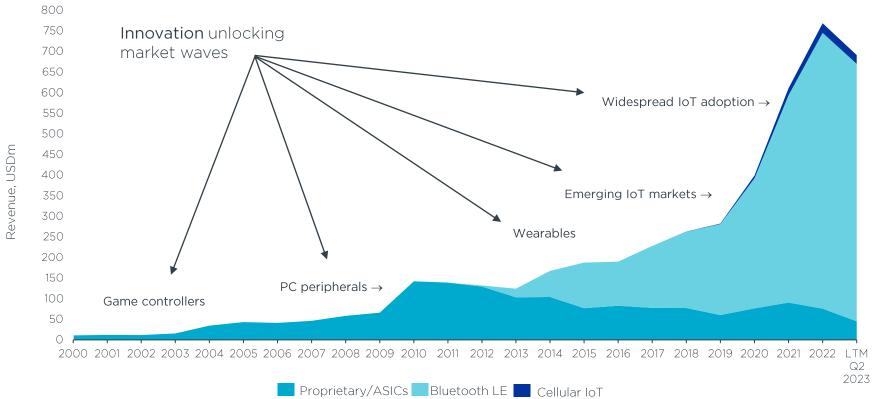
Simplifying lives through all things connected



Fabless semiconductor company specialized in low power wireless connectivity and embedded processing for IoT

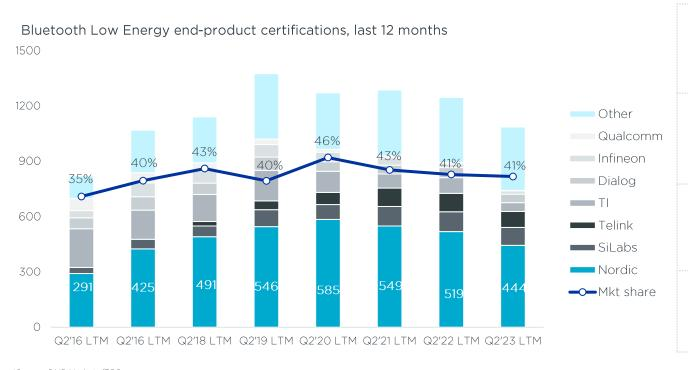
- Market leader in Bluetooth Low Energy
- Early adopter of Thread (802.15.4) and support for Ziabee
- Launched Wi-Fi 6 connectivity (dual band)
- Committed to Matter active contribution to Matter SW development
- Early mover in cellular IoT & 5G with LTE-M, NB-IoT and **DFCT 2020**
- Value added device control and management through nRFCloud

Nordic is on a long-lasting growth journey



Steady and high certification market share

Significantly increasing value per design



Nordic end-product certifications

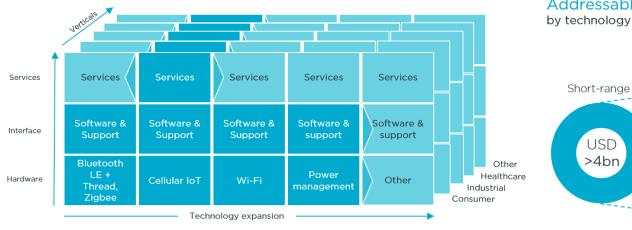
Q2'23 108 designs

41% mkt share

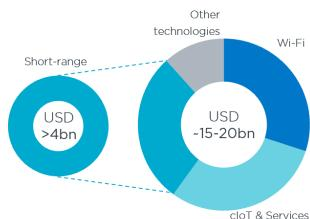
LTM
444 designs
41% mkt share

Nordic trends toward high volume designs

Investing to significantly broadening market space







Delivering on our customers' needs



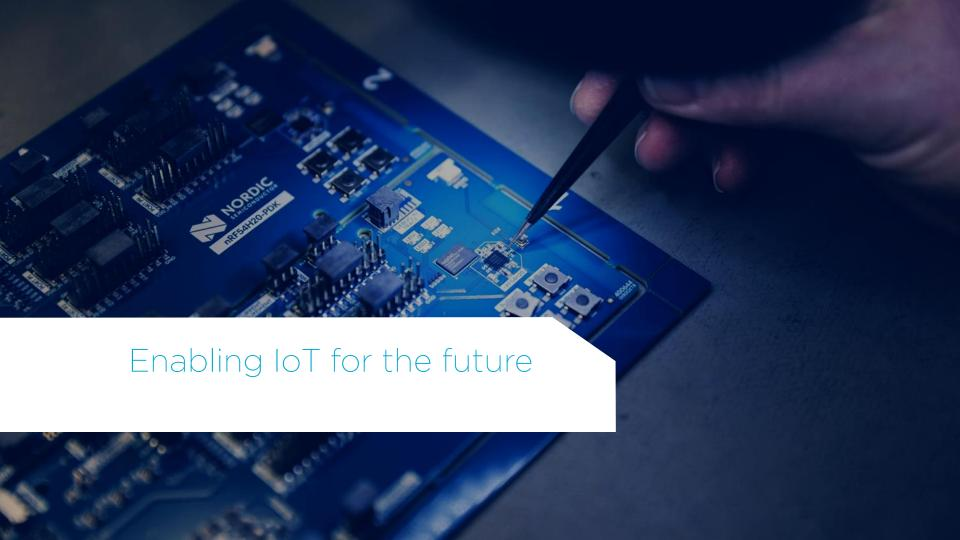
- Nordic is providing solutions to our customers reaching beyond ICs
- Investments in Software, Cloud, AI and Security is essential for the next growth wave

Expansion within target operating model

Target operating model





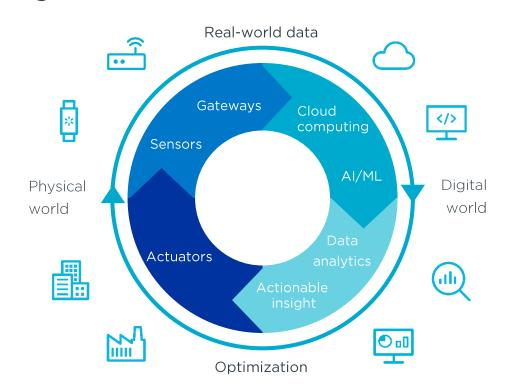


IoT - Connect, Compute, Analyze and Act

IoT starts with connecting things

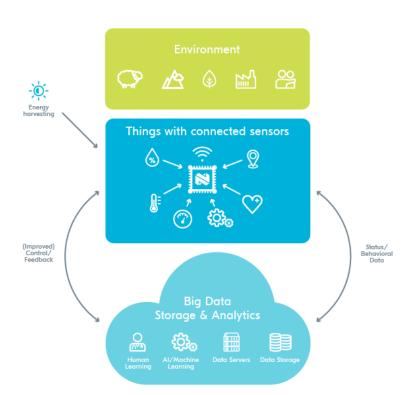
Bridging the physical and digital worlds requires:

- advanced connectivity solutions
- powerful low power compute
- accurate sensing capability



Sustainability thrives on IoT, big data & cloud

IoT is crucial to deliver on UN SDGs



Nordic is making 'things' more capable and efficient by:



- Lowering power consumption
- Increasing computational capability
- Adding AI/ML Capability
- Adding sensor capabilities
- Enabling a large variety of sustainable applications
 - Precision farming
 - Climate smart cities and communities
 - Smart mobility
 - Energy efficiency of buildings
 - Sustainable manufacturing and waste reduction
 - Extreme weather and climate impact modelling

Expanding our technology leadership position



Sound investment criteria across technologies, products, services and verticals

- Sizeable markets
- Growth above industry average
- Opportunity for healthy gross-margins
- Opportunity to grow market share
- Feasibility from technical and financial viewpoint and time to market

Harnessing the Power of Al

Transforming Nordic Semiconductor in the IoT Business

Market demand

The IoT market is experiencing rapid growth, and there is a rising demand for intelligent, efficient, and connected devices. By harnessing the power of Al, Nordic Semiconductor can stay ahead of the curve and meet the evolving needs of the market

- Nordic acquires AI/ML tech IP and team
 - Bolt-on acquisition of high strategic significance
 - IP portfolio and employing small core team from San Diego
 - Always-on Al/ML accelerator
 - Smart Health analog front-ends
 - Power Management IC (PMIC)
 - Expecting to see initial benefits within 12-18 months of closing
 - Important to have this IP in-house to drive its development



"This brings a new level of always-on AI/ML capabilities and technologies that will strengthen our core business"

Kjetil Holstad, EVP Strategy and Product
Management

Securing leadership in ultra-low power memory



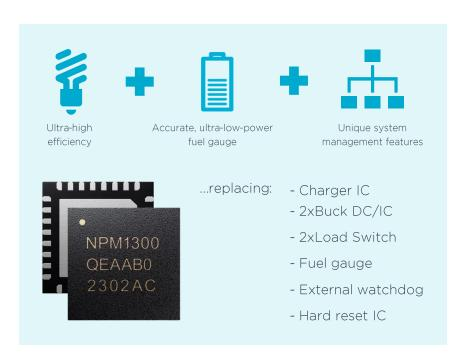
"We are very excited to bring on-board this world class team, recognized as an industry leader in optimized, low voltage embedded SRAM designs. A team we know intimately from years of working together."

Svein-Egil Nielsen CTO/EVP R&D and Strategy

- Technology acquisition of Mobile Semiconductor
 - Market-proven track record of delivering ultra-low powerperformance-optimized, leading-edge static RAM (SRAM) memory technology for various MCUs and SoCs
 - Small team based in the US (Seattle, Washington)
- Mobile Semiconductor's memory technology already used in our nRF52, nRF53 and nRF91 Series devices
 - Also engaged for the next generation Nordic products
- Ultra-low power operation is a vital sustainability requirement

Latest PMIC from Nordic - nPM1300

The most intelligent PMIC on the market



- Adding features that customers need!
- Controlling the entire energy path from battery to antenna
- Unique power and system management features
- Replacing up to eight circuits from competing solutions
- nPM Power UP PC Software sets a new ease-of-use standard for PMICs

Breakdown by end-user markets (Slide from Q1 2022)

Aligned with customers end-products and our sales structure

Markets	Verticals		
Consumer	Mobile/PC HIDWearablesSmart HomeGaming	VR/ARConsumer Asset TrackingConsumer HealthAudio	ToysCE RemotesWireless ChargingOther
Healthcare	Drug DeliveryDisease Monitoring	Hearing AidsOther	
Industrial	Asset TrackingProfessional LightingMeteringBuilding AutomationModules	RetailTransportationPayment / IDTools and MachineryAgriculture	BeaconsMaker and EducationAutomotiveOther
Other	Catalog salesUndefined		

Welcome to the Future



Q2 2023

Quarter presenation

Disclaimer

The following presentation is being made only to, and is only directed at, persons to whom such presentation may lawfully be communicated ("relevant persons"). Any person who is not a relevant person should not act or rely on this presentation or any of its contents.

This presentation does not constitute an offering of securities or otherwise constitute an invitation or inducement to any person to underwrite, subscribe for or otherwise acquire securities in Nordic Semiconductor ASA (The Company). The release, publication or distribution of this presentation in certain jurisdictions may be restricted by law, and therefore persons in such jurisdictions into which this presentation is released, published or distributed should inform themselves about, and observe, such restrictions.

This presentation includes and is based, inter alia, on forward-looking information and contains statements regarding the future in connection with The Company's growth initiatives, profit figures, outlook, strategies and objectives. All forward-looking information and statements in this presentation are based on current expectations, estimates and projections about global economic conditions, the economic conditions of the regions and industries that are major markets for The Company. These expectations, estimates and projections are generally identifiable by statements containing words such as "expects", "believes", "estimates" or similar expressions.

Important factors may lead to actual profits, results and developments deviating substantially from what has been expressed or implied in such statements. Although The Company believes that its expectations and the presentation are based upon reasonable assumptions, it can give no assurance that those expectations will be achieved or that the actual results will be as set out in the presentation.

The Company is making no representation or warranty, expressed or implied, as to the accuracy, reliability or completeness of the presentation, and neither The Company nor any of its directors, officers or employees will have any liability to you or any other persons resulting from your use.

This presentation was prepared in connection with the Q2 results released on July 11, 2023. Information contained herein will not be updated. The following slides should also be read and considered in connection with the information given orally during the presentation.

Solid revenue in challenging market

Q2 2023:

- Revenue of USD 154m (-23% y/y, +6% q/q)
- Bluetooth USD 143m (-15% y/y, +9% g/g)
- Gross margin 53% and EBITDA margin of 18%

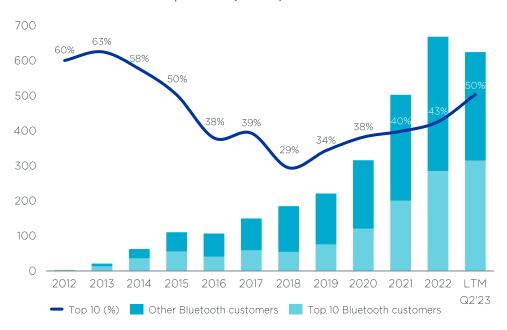
Outlook:

- Guiding for revenue of USD 145-165 million and gross margin of >52% in Q3
- Clear growth opportunities but cautious customers
- Low visibility and wide range of outcomes beyond the current quarter



Tier-1s revenue share continue to increase

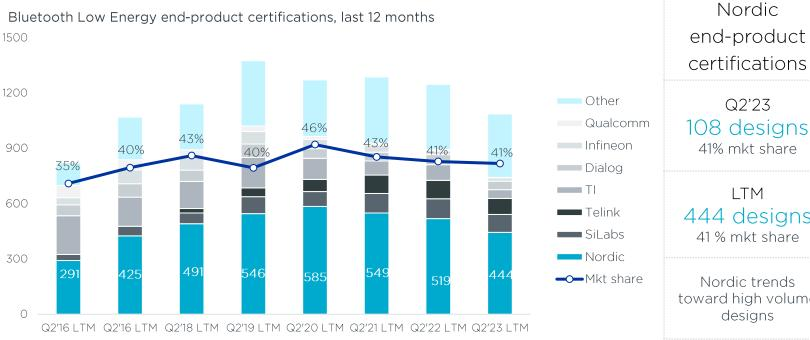
Bluetooth revenue composition (USDm)



 Top-10 accounted for ~50% of Bluetooth revenue LTM

Steady and high certification market share

Significantly increasing value per design



Nordic end-product

108 designs


41% mkt share

444 designs

Nordic trends toward high volume

*Source: DNB Markets/ECC

New customer product launches in Q2



OPUM Technologies
Digital Knee*
nRF52840



Casio Sport Watch nRF52833



Rulo
Industrial connectivity
solution
nRF9160



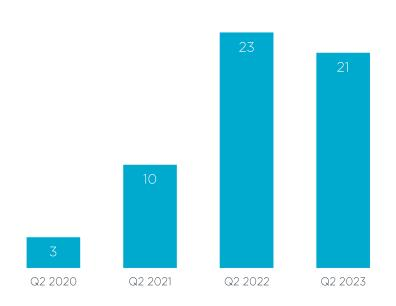
7Sense Irrigation Sensor nRF9160



Innomar Ocean Tech Smart Buoy nRF9160

Cellular IoT

Cellular IoT revenue last 12 months (USDm)



- Solid and healthy inflow of projects into pipeline, no signs of slowdown in design activity
- Good conversion rate through the pipeline,
 large base of ~370 commercial projects
- Lifetime value of designs is increasing
- Still lumpy revenue development,
 depending on customer production and
 purchasing cycles

Launching significant uplift of cellular offering

Full product + services solution from device to cloud

Saving our customers from dealing with today's fragmented cellular IoT supply chains

World's first devices supporting both cellular and DECT NR+

- nRF9161 SiP, fully integrated for global certification and massive adoption
- nRF9131 mini-SiP, a low-risk alternative to traditional high-volume chipset designs

Unique cellular feature uplift

- Firmware stack uplift on GNSS, large power savings for roaming devices, and more
- Network evaluation and debug tools shaving months off development cycles

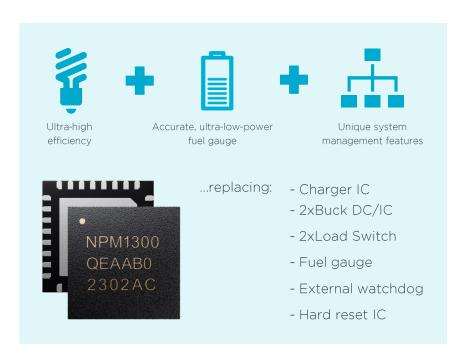
Fully optimized IoT devices added to nRF Cloud

- Secure and reliable lifecycle management of devices
- Highest deployment and protocol layer flexibility for a big and diverse IoT market



Wide launch of the nPM1300


The most intelligent PMIC on the market



- Nordic takes care of energy efficiency from battery to antenna
- Unique power and system management features
- Replacing up to eight circuits from competing solutions
- nPM Power UP PC Software sets a new ease-of-use standard for PMICs
- Design wins already secured, see products ramping towards the end of 2023

Nordic one of Europe's Climate Leaders 2023

Compiled by Financial Times and Statista

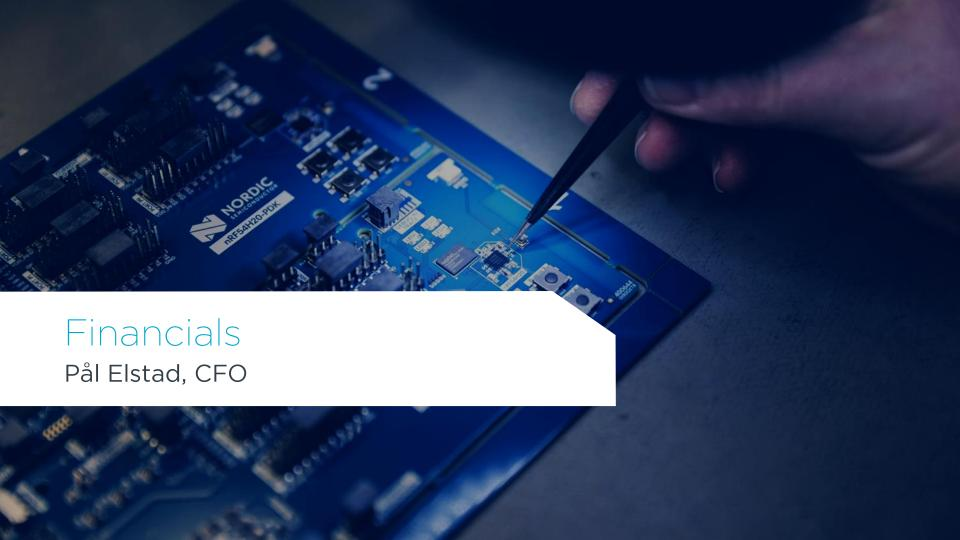


"I am honored to witness the recognition we have received for our dedication and initiatives toward promoting sustainable development"

Linda Pettersson,

SVP Legal & Compliance, Chair of Nordic Semiconductor ESG Committee

- Nordic ranked number 26, making it the highest-ranked Norwegian company on the prestigious list of 500 companies
- The methodology for this list was tightened to reflect on companies' environmental performance:
 - reduction of core greenhouse gas emissions intensity over a five-year period
 - transparency on disclosing emissions that arise elsewhere within a company's value chain



Bluetooth driving the q-o-q upturn



Revenue by markets

150

Gro	oup	Consumer		Industrial		Healthcare		Others	
154	Dm	USDm		USDm		USDm		USDm	
	4.2	84.4		29.9		34.5		3.7	
-23%	+6%	-33%	+21%	-38%	-34%	+106%	+47%	-52%	-33%
y-o-y	q-o-q	y-o-y	q-o-q	y-o-y	q-o-q	y-o-y	q-o-q	y-o-y	q-o-q











Gross margin





40%



- Stable and solid q-o-q margin development
- Expecting gross margin >52% for Q3 2023
- Reiterating long-term ambition to maintain gross margin >50%

Operating model performance Q2 2023

Revenue $\frac{\text{USD}}{154.2\text{m}} = \frac{\text{USD}}{200.2\text{m}}$ Demand slowdown in 2023 $\frac{\text{Fab}}{154.2\text{m}} = \frac{53.0\%}{\text{USD}} = \frac{55.4\%}{\text{USD}} = \frac{55.4\%}{100.8\text{m}} = \frac{55.4\%}{100.$	
Gross margin 53.0% 55.4% USD 81.7m USD 110.8m -2.4pp Stable adjusted for price increase effects in 2	
	า 2022
R&D 12.3% 12.2% +0.1pp short-range USD 18.9m USD 24.4m	
R&D 7.4% 6.1% +1.3pp - Total R&D down from USD 39.8m to USD 34.4m Partly reflects start of capitalization of nRF54 USD 11.5m USD 12.3m - Up from 19.9% to 22.3% of revenue	
R&D 2.6% 1.6% +1.0pp Wi-Fi USD 4.0m USD 3.2m	nents
SG&A 12.3% 9.5% USD 18.9m USD 19.1m +2.8pp Cost ratio up mainly due to lower revenue	
EBITDA 18.5% 25.9% -7.4pp Decline mainly due to lower revenue	-74

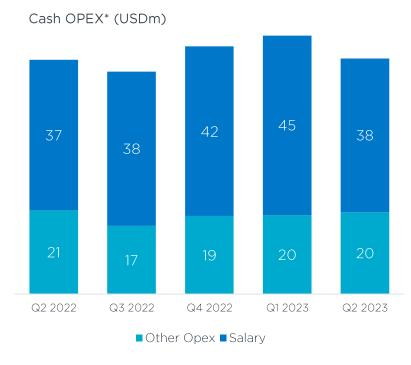
Balancing investments and cost awareness

Flat cash costs vs. Q2'22

Salary +2.1%:

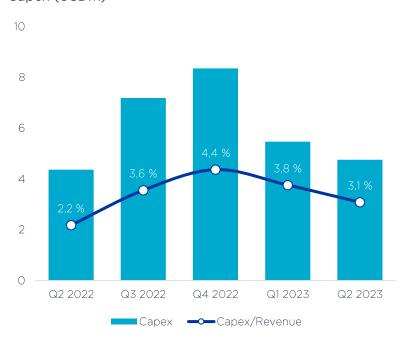
- Employees increased by 17% y-o-y to 1,520
- Currency reduced payroll cost in Q2'23 by USD
 ~2m compared to Q2'22 rates

Continuing work to adjust cost base to protect margins



Capex intensity remains low

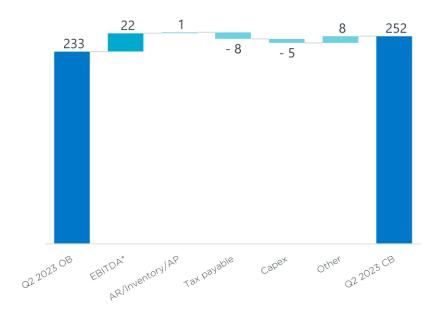
Capex (USDm)



- Capex of USD 4.8 million in Q2
- Overall capex intensity 3.7 % LTM

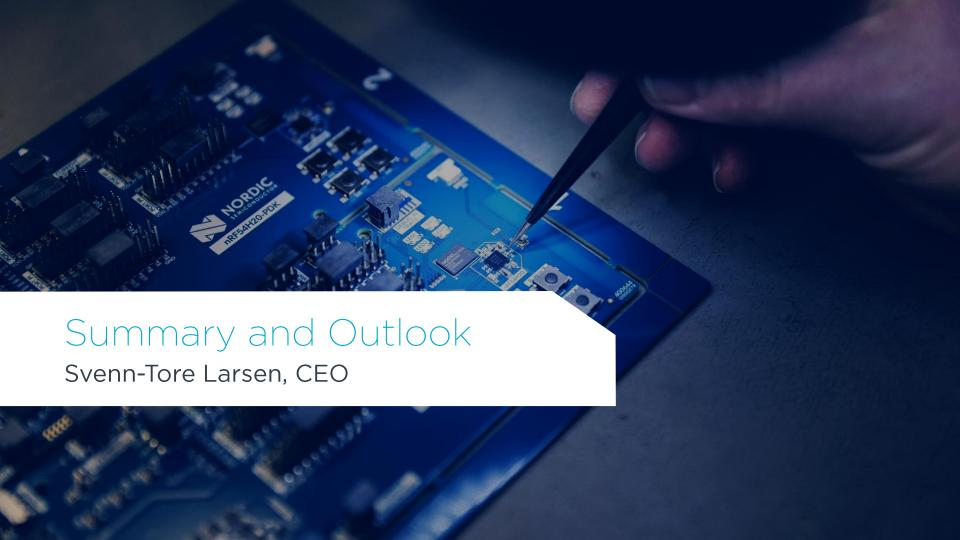
Strong cash position

Cash position and Cash Flow Q2 2023 (USDm)



- Cash flow from operations adjusted for capitalized development expenses of USD 25 million
- q-o-q decrease of NWC
 - NWC/Revenue LTM of 29.0%
- Other items mainly impacted by increased refund liabilities

^{*} EBITDA Adjusted for Capitalized Development Costs



Expecting Q3 revenue in line with Q2

Q3 2023 guidance

Revenue	Gross margin		
USDm 145-165m	>52%		
-28% to -18% -6% to +7% y-o-y q-o-q			

- Stable q-o-q revenue development expected from Q2 to Q3
- Clear growth opportunities but cautious customers
- Low visibility and wide range of outcomes for revenue beyond the current quarter

